

HC Series — 8 kV Relays

HC-2 No Load Switching

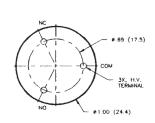
HC-4 Make & Break Load **Switching**

Product Facts for HC-2

- Vacuum dielectric and copper contacts for high current carry rating of 25 **Amps**
- Not designed for power switching
- Stable, low contact resistance
- Meets requirements of MIL-R-83725



.88 (22.4) HEX NUT AND LOCKWASHER 2X .25 (6.4) MAX



Product Facts for HC-4

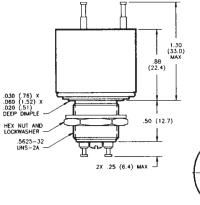
- Tungsten contacts for long life in power switching applications
- Vacuum dielectric for arc suppression when making or breaking a load

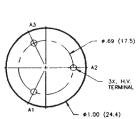
Meets requirements of MIL-R-83725

HC-6 **Make Only Load Switching Product Facts for HC-6**

- Tungsten contacts for switching high in-rush loads
- SF-6 gas-filled for capacitive discharge applications
- Suitable for ESD testing applications
- **■** Tungsten contacts for long life in power switching applications







Product Specifications for HC-2, HC-4 and HC-6

Contact Arrangement — SPDT

Contact Form — C

Test Voltage, DC or 60 Hz (Peak) -10 kV

Rated Operating Voltage (Peak) —

DC or 60 Hz - 8 kV Continuous Carry Current, Max. —

DC or 60 Hz — HC-2 — 25 A RMS HC-4 — 15 A RMS

HC-6 — 8 A RMS Coil Hi-Pot (Vrms, 60 Hz) - 500 A RMS

Contact Capacitance -

Between Open Contacts - N/A Open Contacts to Ground - N/A

Contact Resistance, Max. —

HC-2 — 0.01 ohm HC-4 — 0.02 ohm HC-6 — 0.5 ohm*

Operate Time, Max. — 6 ms

Shock, 11ms, 1/2 Sine (Peak) — 50 g

Vibration —

Peak — 10 g (55 to 2000 Hz)

Operating Ambient Temperature Range — -55°C to +125°C

Mechanical Life -

HC-2 and HC-4 — 2 million cycles HC-6 — 1 million cycle

Weight, Nominal -

39.69 g (1.4 oz.)

805-220-2055.

*Contact resistance for gas-filled relays is measured at 28 Vdc, 1 Amp

For factory-direct application assistance,

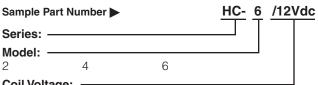
dial 800-253-4560, ext. 2055, or

Coil Data

Nominal Volts DC	12 Vdc	26.5 Vdc	115 Vdc
Pickup, Max.	8 Vdc	16 Vdc	80 Vdc
Dropout	.5-5 Vdc	1-10 Vdc	5-50 Vdc
Coil Resistance (±10%)	80 Ω	335 Ω	6000 Ω

Ratings listed are for 25°C, sea level conditions

Ordering Information



Coil Voltage:

Blank = 26.5 Vdc/12Vdc = 12 Vdc/115 Vdc = 115 Vdc

Release Time, Max. — 6 ms

www.te.com